

## OpenEdge 12.0 Database Performance and Server Side Joins

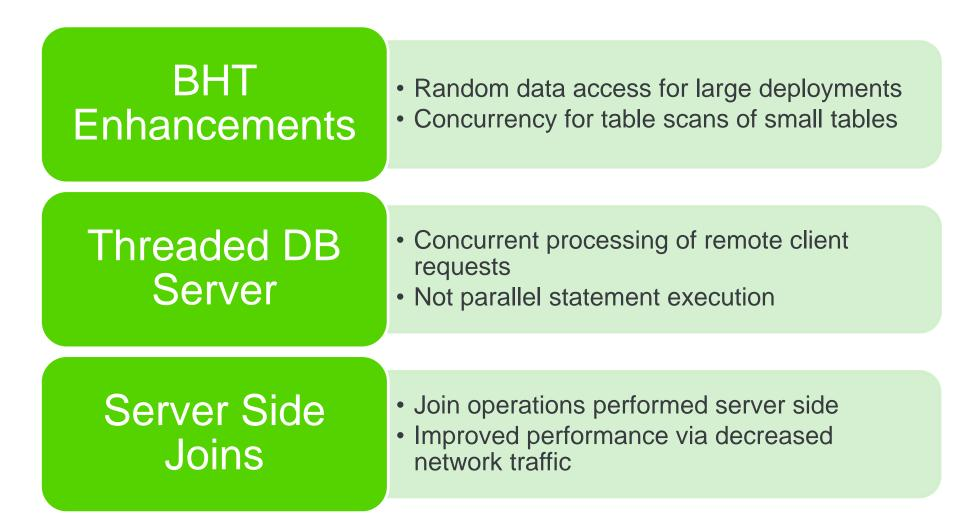
**Richard Banville** Fellow, OpenEdge Development October 26, 2018

#### **Data Access Performance Enhancements**

- Increasing overall throughput
  - Provide more concurrency
  - More efficient use of resources
    - Speed vs space
    - Sharing, caching, optimize I/O, etc.
- Mechanisms
  - Improve algorithms (or make better guesses)
  - Limit contention
    - Asynchronous operations
    - Decrease time blocking others
    - Limit Time blocked
    - Eliminate need to block altogether

Database development perspective

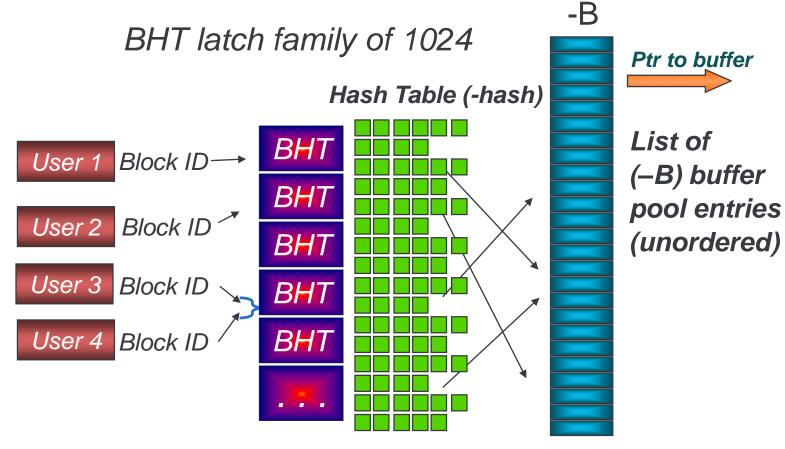
#### **Data Access Performance Enhancements**





### **Additional BHT improvements**

- What are BHTs?
  - Buffer pool hash table latches protecting –B look ups
    - bucket values
    - hash chains (value collisions)
  - Growing family Progression of 1, 4, 256, 1024 and still contention is seen; Why?



- Buffer pool location lookup multi-threaded
- High activity, typically few naps

### **Additional BHT improvements**

#### Two main reasons for BHT contention



#### Larger database deployments

- Running run with larger –B
  - Each BHT protects more hash buckets
- # concurrent users increasing



• Access to small tables are not locally cached.



#### Larger database deployments

- For example
  - -B 6,000,000 with default -hash of 1471
  - BHT @ 1024, = ~1.4 buckets per latch
  - Avg 4 hash chain entries per bucket
    - ~5,860 hash entries locked per BHT latch
    - Contention chances increased
  - Increase –hash?
    - Fewer hash collisions and therefore shorter chain length
      - May decrease time the BHT is held
    - Does nothing to change # entries protected by each latch.



#### Larger database deployments

#### Resolution: (OE 11.7.3 & OE 12.0)

- -hashLatchFactor default 10%
  - Percentage of hash buckets per –B hash latch (BHT)
  - Increase hash "automatically" increases # BHT latches
  - Helps improve random data access BHT contention
- Why not always 100%?
  - -B 6,000,000 = ~ 1,500,000 latches = ~ 23 MB
  - Page out / page in may require 2 BHT latches
    - Increased likelihood with higher % of latches
- At 100% can I still see BHT waits?

#### 2 Applications with data contention issues

- Frequent scanning of small tables
  - Few blocks accessed frequently not really random access
  - Not helped much by -hashLatchFactor
  - Could be locally cached by the application
- Typical data access:
  - Records: random except for table scan
    - Accessed in some indexed order
    - Sequential access limited by "rec per block" setting
  - Indexes: Sequential
    - Indexes are highly compressed
    - Many entries in one index block

#### 2 Applications with data contention issues

Resolution:

- Optimistic buffer pool lookups
  - Remember not only last block accessed, but remember where in the -B the buffer resided last
  - Eliminates need for many BHT requests
  - Helps both random and small table data access
  - Index scan and "true" table scan only (sequential access)
- Result?
  - 50% reduction in hash table lookups (higher for "true" table scans)



#### **Multi-threaded DB Server**

#### Isn't the database already multi-threaded?



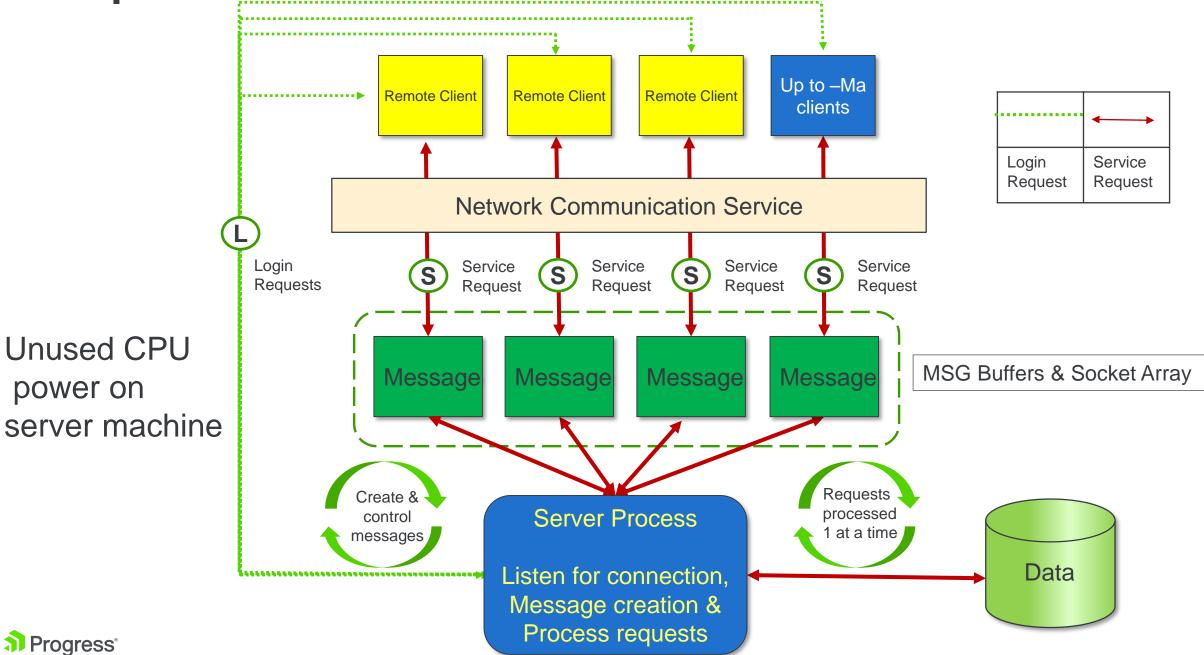
### The OE DB Storage Engine is indeed thread safe

- The Storage Engine provides threaded access to data for
- PASOE accesses the database via threads
  - Uses a thread pooling technique
- OE SQL accesses the database via threads
  - Employs one thread per connection
- Certain DB utilities utilize threads for data access
- ABL Database Server is not multi-threaded
  - Each server process handles data requests for multiple connections one at a time.

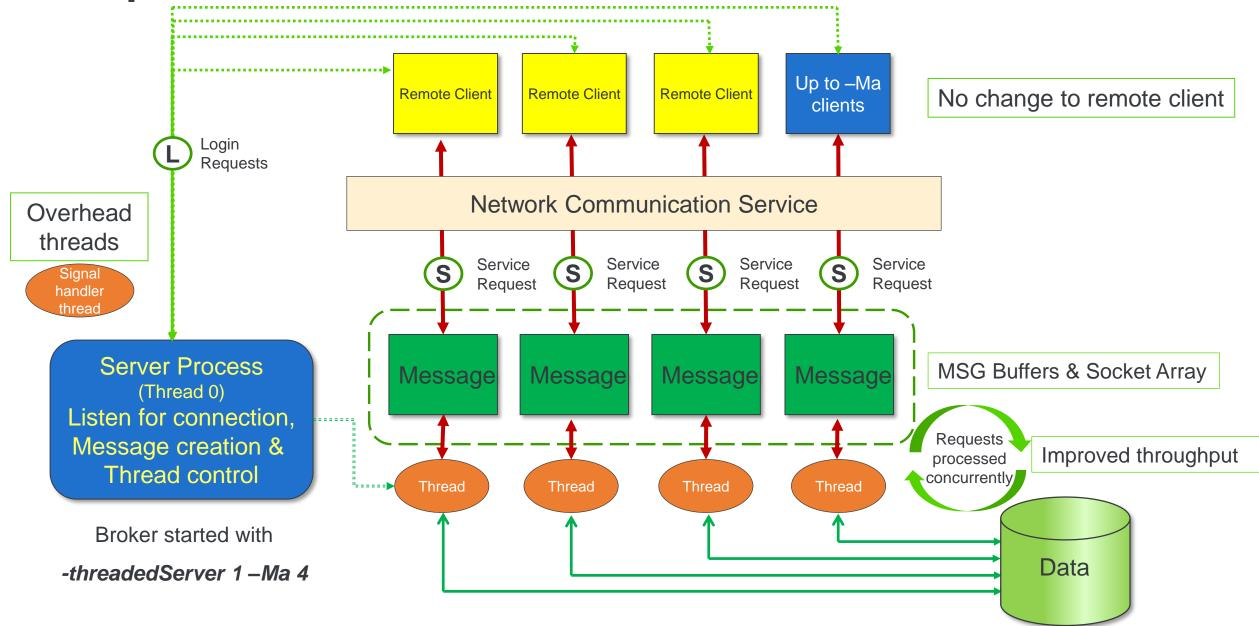
#### Multi-threaded DB Server – Why?

- Improved performance
  - Processing requests in parallel improves remote client performance
  - Enhanced lock wait processing
  - Connection processing separated from OLTP
  - Decreases context switching costs
- Continuous availability
  - Kill of remote client can't crash a database
    - Remote client process never executes in a database critical section
- Enabler for Server Side Join project
  - Served clients don't need to wait another's completion

#### **Requests of Server – Classic Model**



#### **Requests of Server – Threaded Model**



Progress<sup>®</sup>

#### **Parameters**

- Broker specific configuration (not database wide)
  - Primary vs secondary brokers
  - -ServerType (ABL, SQL, BOTH)
    - Sql only Brokers has no effect
- -threadedServer 1 -S <service> -H <hostname>
  - On by default
    - (19151) Threaded database server (-threadedServer): Enabled
- -threadedServerStack 512
  - Reserved stack space for each thread
    - (19159) Threaded stack size for threaded database servers (-threadedServerStack): 512k

#### **More on Parameters**

- -Mi, -Ma, -Mn
- Checking parameter settings
  - \_dbparams, \_servers parameter array
  - .lg and promon
- ulimits
  - "max user processes" (threads), "stack size", "virtual memory"
  - No additional file handles required
    - Threads share file handles
    - Operating system deals with thread consistency
  - One open socket per connection (same as non-threaded)

### Debugging

- Promon / vst identification
  - Type: "TSRV"
  - New connection information:
    - TID: thread Id SPID: Server PID STID: Server TID
- Executables spawned by "preserve" broker process
  - -threadedServer 1: \_mtprosrv
  - -threadedServer 0: \_mprosrv
- Ig file: P-301988 T-301989 I TSRV
  - Thread id changed to OS's LWP tid

### Debugging

- Debugging
  - ps –eflyT to see light weight processes
  - Stack trace information
    - Location information recorded in .lg file
  - kill –SIGUSR1
    - Remote client: TSRV: Protrace location: /usr1/richb/12/protrace.13573
    - Threaded server: Protrace.<pid>.<tid>protrace.301988.301988
      protrace.301988.301989 (...)
  - On SIGSEGV, thread causing the error will dump core & protrace
    - Server process exits; Same as non-threaded servers

### Light Weight Processes: 2 remote client example ps –eflyT



#### Light Weight Processes: 2 remote client example

#### ps –eflyT

B: psc 301939 301939 1 \_mprosrv x -S 6988 -threadedServer 1

CMD

PPID

- T0:psc3019883019881\_mtprosrvx -m1 -threadedServer 1 -threadedServerStack 512T1:psc3019883019891\_mtprosrvx -m1 -threadedServer 1 -threadedServerStack 512T2:psc3019883019901\_mtprosrvx -m1 -threadedServer 1 -threadedServerStack 512T3:psc3019883019911\_mtprosrvx -m1 -threadedServer 1 -threadedServerStack 512
- PPID: parent process ID

PID

SPID

Thread spawned on 1<sup>st</sup> connection request

SPID: LWP or thread ID

Threads re-used after client disconnects



### Tuning

- Performance profile mimics self service
  - Tune for self-service
- You can overwhelm your server machine faster
  - Improved performance requires more resource
- Broker centric
  - One broker can spawn threaded servers
  - A different broker can spawn non-threaded servers
- Latch contention increases there are more concurrent requests
  - MTX, TXQ, BHT, BUF
  - BHT improvements help
  - General recovery subsystem tuning (ai/bi bufs, checkpoints...)

#### Performance

Progr

- Typical high read work load
  - 250kB record reads/sec for 100 concurrent users, 8 DB Servers
- Query information
  7 table join
  - Local loopback

- 25% record presentation
- 75% record filtering

FOR EACH Table1 NO-LOCK,

EACH Table2 NO-LOCK OF Table1

, EACH Table3 NO-LOCK WHERE Table3.Percent\_100 = Table2.Num\_Key2

, EACH Table4 NO-LOCK OF Table3

, EACH Table5 NO-LOCK WHERE Table5.Percent\_75 = Table4.Num\_Key4


, EACH Table6 NO-LOCK OF Table5

, EACH Table7 NO-LOCK WHERE Table7.Percent\_50 = Table6.Num\_Key6

#### **Performance (As always, YMMV)**

BHT

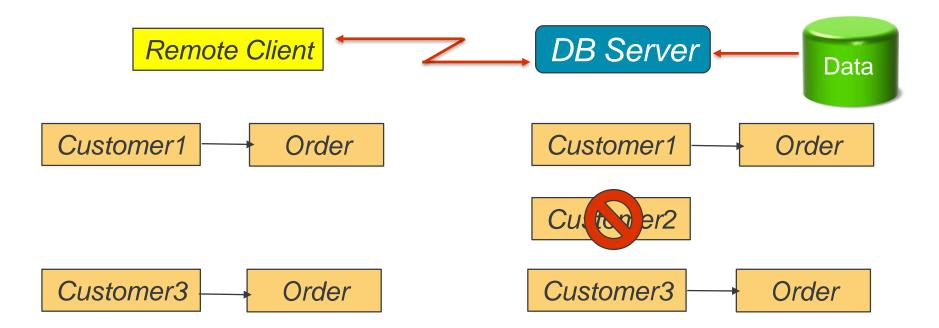
- At 100 users, little contention
- At 150 users, contention grows and BHT really shows a difference
- Bottom line:
  - If #users and read rates low, no change
  - Otherwise ~10% improvement
- BHT & Threaded DB Server
- key factors: Configuration, lock conflicts & network latency
  - 1.8x to 2x performance improvement should be typical





#### **Server Side Joins**

#### **Server query resolution model**



FOR EACH Customer, EACH Order of Customer WHERE ...

Progress\*

- Client now only asks for the next set of data
  - In the past, Client tells Server what to do
- Reduces # records sent
- Reduces TCP communication requests

### **SSJ OE 12.0 Functionality**

- In the first release of the Server Side Join feature
  - Support of "for each" statements for joins up to 10 tables
    - no open query or dynamic query operations
- Requires multi-threaded database server
  - -ssj on by default if –threadedServer 1
    - (19329) Database server side join support (-ssj): Enabled
  - -ssj setting lasts for the life of the connection
  - -ssj can be changed online (currently primary broker only)
- Broker Specific Configurations
  - -threadedServer 1 and -ssj 1

### **Realizing SSJ**

- No changes to the application code
- Client logging
  - -logentrytypes QryInfo, -logginglevel 3
  - Monitor the change in
    - DB Reads:
    - Records from server:
  - Type: FOR Statement, Server-side join



#### When does SSJ matter?

- # records filtered client side
  - Fewer records filtered clients side improves performance
- Cost of TCP I/O
  - Fewer network messages means fewer costly operations.
- If all records satisfy the query (no client side filtering), then there is no expected advantage.
  - True? FALSE!



#### **SSJ Example**

 Report customers and their order information for orders promised tomorrow.

For each customer

, each order of customer where

promise-date = (today + 1)

, each order-line of order



#### **Threaded DB Server & SSJ Test Case**

#### Client log stats

	DB Reads		Recs from server	
Server Activity	-ssj 0	-ssj 1	-ssj 0	-ssj1
DB Blocks accessed:	789	718		
Customer	82	81	83	8
Order	202	22	8	8
Order-line	24	24	27	27

For each customer , each order of customer where promise-date = 03/15/1993 , each order-line of order



### **Easing Network Traffic – Orders of magnitude!**

Server Activity	-ssj 0	-ssj 1	Description
Messages received	375	53	7x fewer messages received
Bytes received	63,420	5,432	11x less data received
Messages sent	191	36	5x fewer messages sent
Bytes sent	34,336	6,768	5x less data sent
"Records" received	0	0	
"Records" sent	*118	*45	2.5x fewer records to client
Queries received	191	34	5.5x fewer query requests
Result Count	27	27	Entities realized

For each customer , each order of customer where promise-date = 03/15/1993 , each order-line of order

#### **Threaded DB Server & SSJ Test Case**

Client log stats (7 table join)

	DB Reads		Recs from server	
Server Activity	-ssj 0	-ssj 1	-ssj 0	-ssj1
DB Blocks accessed:	30,375	21,578		
Table1	98	1	100	50
Table2	198	228	200	100
Table3	398	199	400	200
Table4	798	398	800	400
Table5	1,200	799	1,200	8,00
Table6	2,398	1,598	2,400	1,600
Table7	3,200	3,198	3,200	3,200
Totals			8,300	6,350



### **Performance of Easing Network Traffic**

Server Activity	-ssj 0	-ssj 1	Description
Messages received	14,364	4,711	3X fewer messages received
Bytes received	2,490,192	510,132	4x less data received
Messages sent	9,322	4,739	50% fewer messages sent
Bytes sent	1,729,899	1,092,886	63% less data sent
"Records" received	0	0	
"Records" sent	*8,300	*6,356	25% less filtering
Queries received	9,262	4,703	50% fewer query requests
Result Count	3,200	3,200	Entities realized

- Performance of the test case described
  - An additional 30% performance improvement
  - ~3X overall improvement (using localhost network access)
  - Expect even greater improvement with "true" remote access



### **Factors Affecting Performance Enhancements**

- Current concurrency conditions
- Data access patterns
- Configuration
  - # clients per server
    - More server processes increase context switching cost
  - 1 client per server
    - high concurrency, bad at record lock resolution)
- Network latency
- Amount of client side filtering
- Query type

# Performance, performance, performance.

BHT Improved concurrency

Multi-threaded ABL DB Server

Server-Side Joins





