User Authentication using the Client Principle Object

Presented By: Chris Longo





Agenda

What is the Client Principal Object?

Why is it useful?

How do I implement the CP Object?



Application Context

- Unique set information associated with a specific user's application session.
- UserID, PlantID, Session
- Effects:
 - Authentication
 - Authorization
 - Query Filtering
 - Conditional Processing



Stateful App Environment

- User application sessions are uniquely bound to a single OpenEdge Client.
- Context persists on the OpenEdge Client
 - Shared Vars
 - Persistent procedures
 - UserID()



Stateless App Environment

- User application sessions share OpenEdge Clients.
- User Context must be re-establish with each OpenEdge Client Interaction.



What is a Client Principal Object?

- Dynamic ABL Object
 - Attribute / Methods
- Maintains a User's Identity
 - UserID / Roles
 - SessionID / Session Expiration
- Sets effective UserID() for a database.
- Does not authenticate UserID and Password



Importance of a CP Object

- Establish User Context
- Maintaining a user's identity in a stateless environment.
- Used to maintain an identity authenticated using an external registry other then _User.
 - Application specific user registry
 - LDAP
- Auditing



Establishing a User's Identity

- OpenEdge Client connect to a database:
 - Authenticate using _User table
 - Login.p
 - Provide -U <userid> -P <passwd>
 - Setuserid() UserID() functions provides identity context for the connected databases.



Establishing a User's Identity

- Application Tables / External Registry
 - Application specific code to Authenticate UserID and Password.
 - May not have and effect on UserID value set for the the connected database.
 - Use the CP Object to apply an application user's identity.



AppServer/Webspeed Agents

- Client Session Identity is established as an agent connects to a database.
 - Most likely at startup
- Agent is shared by many users but the Identity remains set to the UserID of the process that started the Agents.



Session Context

- A User's Identity is part of application session context.
 - Established between and client and an agent with each interaction.
- Need UserID function to recognize session context.
 - Specifically a user's identity.



CP Object

 The CP Object becomes part of a user's session context.

 It can be used to set the UserIDs of <u>all</u> connected databases at run-time



Steps to Using CP Object

- Establish an Authentication Domain
- Create CP Object
- Assign three key attribute
 - UserID
 - Domain Name
 - SessionID
- Seal CP Object
 - Domain AccessKey
- Use It
 - Set UserIDs for connected database

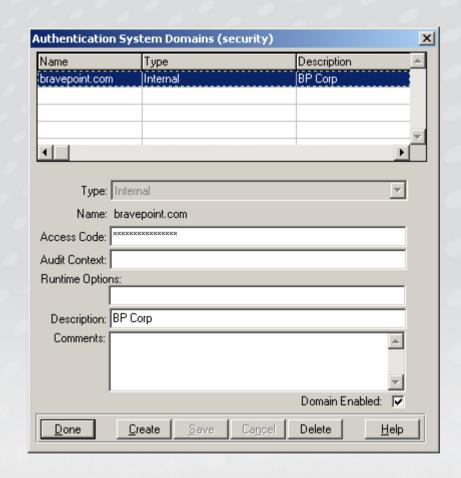


Authentication Domains relationship with a CP Object

- Defined internally using the Data Admin Tool
- Alternately defined externally
- Provides encrypted key (access-key).
- Access-key used to <u>seal</u> and <u>validate</u> CP Objects.



Authentication Domain Setup





Security Policy

- An authentication domain must be loaded for a session.
- Security Policy system handle loads domains into the Trusted Domain Registry.
 - security-policy:load-domain('dbName')
 - Domain Registry Locked Automatically
 - security-policy:register-domain('DomainName, AccessKey)
 - security-policy:lock-registeration()



Create CP Object

```
CREATE CLIENT-PRINCIPAL hClientPrincipal.
/* Set CP Object Values */
hClientPrincipal:SESSION-ID = BASE64-ENCODE (GENERATE-UUID) .
hClientPrincipal:USER-ID = pcUserID.
hClientPrincipal:DOMAIN-NAME = 'bravepoint.com'.
hClientPrincipal:DOMAIN-TYPE = 'Internal'.
hClientPrincipal:LOGIN-EXPIRATION-TIMESTAMP =
                                  ADD-INTERVAL (NOW, 60, 'seconds').
hClientPrincipal:ROLES = pcRoles.
hClientPrincipal:SET-PROPERTY('UserPlant', 'Norcross').
```



Authenticate User Identity

```
IF Identity.IdentityKey <> ENCODE(pcPasswd) THEN DO:
    /* This will set the state-detail attribute */
    hClientPrincipal:AUTHENTICATION-FAILED
        ('UserName Password authenitication failed.').

pcMessage = 'UserName Password authenitication failed.'.
END.
```



CP Object State

LOGIN-STATE Attribute

- LOGIN
- LOGOUT
- EXPIRED
- FAILED

AUTHENTICATION-FAILED()

- Used on an unsealed CP Object
- LOGIN-STATE is set to failed.
- STATE-DETAIL Attribute is set to the supplied reason.



Seal CP Object

 The Domain Access Key was previously defined using the Data Admin tool or setup manually using register-domain().

hClientPrincipal:SEAL(cDomainAccessKey)



Set DB Identity

 SET-DB-CLIENT will set the effective UserID for all connected databases or those explicitly specified.

SET-DB-CLIENT(hClientPrincipal)



CP Object Portability

- CP Object provides methods to import and export it's values.
 - CP Object exports and imports from a raw data type.

```
DEFINE VAR rCP AS RAW NO-UNDO.

rCP = hClientPrincipal:EXPORT-PRINCIPAL().
```



CP Object and Session Context

- Alternative #1:
 - Pass the raw CP Object as a parameter back to the client.
 - Client gets full access to all the CP Objects Attributes.
 - Raw data type might present issue with non ABL clients.
 - Security threat?



CP Object and Session Context

- Alternative #2
 - Store the CP Object in a session context DB Table.
 - CPObject.SessionID AS CHARACTER
 - CPObject.ContextObject AS RAW
 - Pass an encrypted token containing the associated sessionID back to the client.
 - SecureToken is used to reconstitute the CP Object each time a user interacts with an agent.
 - SecureToken is a character string.



CP Object and Session Context

```
/* Store the CP Object as part of a user's session context. */
rCP = hClientPrincipal:EXPORT-PRINCIPAL().

DO TRANSACTION:
    CREATE bCPObject.

ASSIGN
    bCPObject.SessionID = hClientPrincipal:SESSION-ID
    bCPObject.ContextObject = rCP.

END.
```



CP Object Identity Authentication

```
cSessionID = STRING(DECRYPT(BASE64-DECODE(pcSecToken), rEncryptKey))
NO-ERROR.
 /* Create an empty CP Object. */
 CREATE CLIENT-PRINCIPAL hClientPrincipal.
 /* Find the session context row containing the previosuly saved
    CP Object Data. */
FIND bCPObject WHERE bCPObject.SessionID = cSessionID NO-LOCK NO-ERROR.
IF NOT AVAIL bCPObject THEN
          UNDO, THROW NEW Progress.Lang.AppError('Unable to authenticate
user. Could not find CPObject context.', 104).
/* Load the CP Object. So you left with a CP Object as it
   existed after you sealed it during createCPObject. */
hClientPrincipal:IMPORT-PRINCIPAL(bCPObject.ContextObject).
```



Validate CP Object

- VALIDATE-SEAL(domainKey)
 - Validates the CPObject's MAC, which was previously generated via the SEAL().
 - Must supply the DomainKey used to seal the CPObject.
- LOGOUT()
 - In validates a sealed CP Object
 - No longer use it to set DB UserIDs
 - Sets the LOGIN-STATE to LOGOUT



Validate CP Object

```
hClientPrincipal:IMPORT-PRINCIPAL(bCPObject.ContextObject).

IF NOT hClientPrincipal:VALIDATE-SEAL(cDomainAccessKey) THEN DO:
    hClientPrincipal:LOGOUT().

    UNDO, THROW NEW Progress.Lang.AppError(
    SUBSTITUTE('CP Object Validation Failed. Login-State = &1',
    hClientPrincipal:LOGIN-STATE), 105).
END.
```



Session Expiration

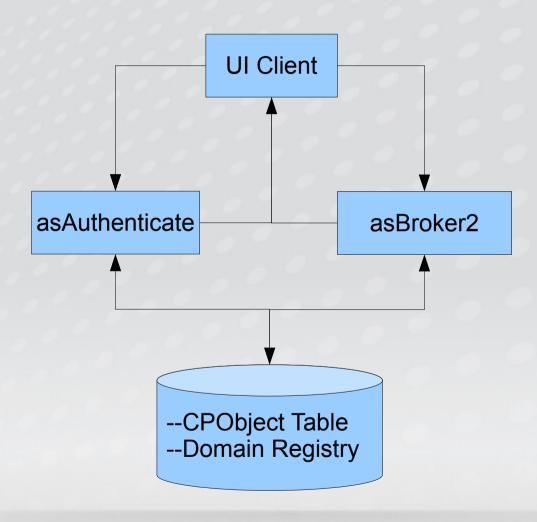
- SEAL-TIMESTAMP
 - Automatically set.
 - Date and time of when the CP Object was sealed.
- LOGIN-EXPIRATION-TIMESTAMP
 - Programmatically set to some point in the future.
 - LOGIN-STATE set to 'Expired' if not sealed prior to the value set in this attribute.



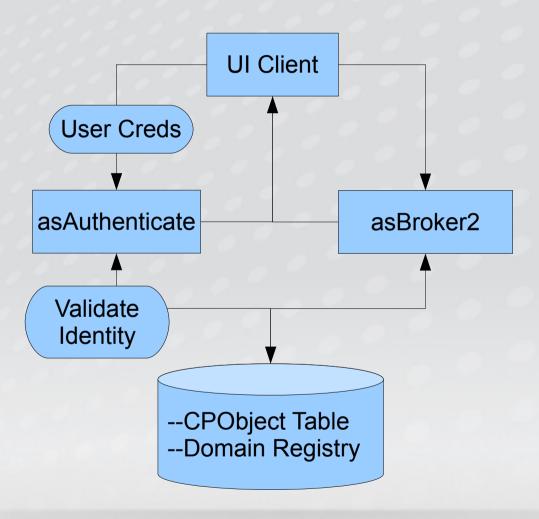
Session Expiration

```
/* Check expiration */
IF hClientPrincipal:LOGIN-EXPIRATION-TIMESTAMP < NOW THEN DO:
 /* This will set the state-detail attribute */
  hClientPrincipal:AUTHENTICATION-FAILED
   ('User Session Expired.').
  hClientPrincipal:LOGOUT().
  DO TRANSACTION:
     FIND CURRENT bCPObject EXCLUSIVE-LOCK.
     prCP = hClientPrincipal:EXPORT-PRINCIPAL().
     bCPObject.ContextObject = prCP.
  END.
```

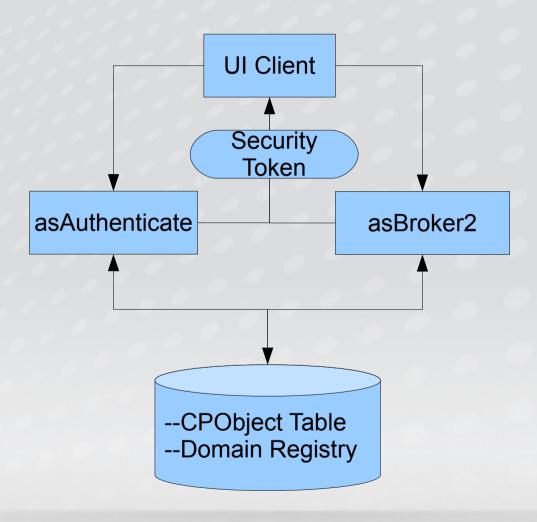




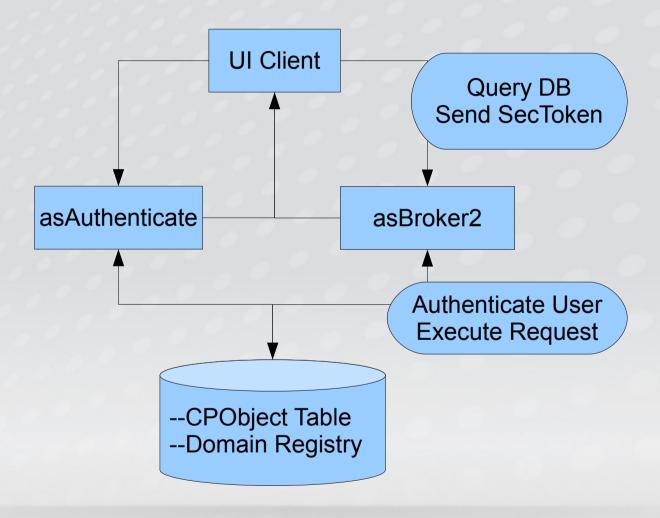




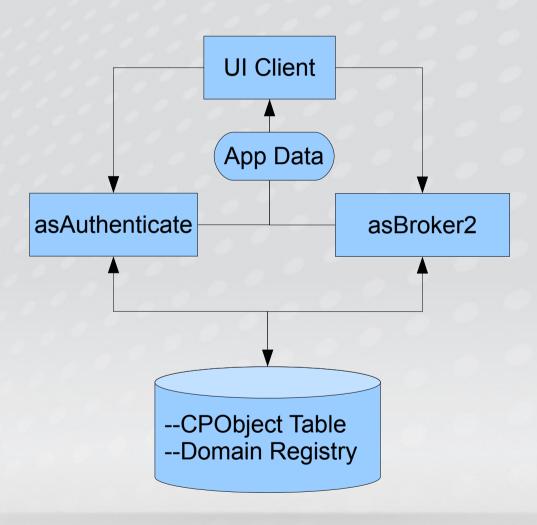














Questions?

