
# CORNERSTAR AURORA

#### An idea so simple...let the users have their data




### HISTORY OF A REPORT

- User requests information
- IT provides report
- User says thanks, but I forgot to ask for...
- IT revises
- Repeat from beginning




### NEXT STAGE

- Give reporting tools to end-users
- Users now have access to what?
  - A data dictionary that is difficult to understand
  - Complex business rules that are unknown or misunderstood
  - End-user creates reports that run inefficiently or return invalid information



## FAMILIAR STORY

- IT uses new tools to create reports.
- User continues to request reports that are similar but different. Different sorts, sub-totals, additional fields.
- Library of reports grow beyond control.
- Source system upgraded or changed.
  Business rules change. Library of reports require audit to determine what reports require updates.



# UNLEASH THE INFORMATION

- Separate the presentation of information from the complexity of data
- IT provides a collection of data that is validated as an efficient and accurate query of the system
- Allows end-users to create reports from a safely qualified source of data
- End-Users are allowed to manipulate the data into views of their choosing

#### Aurora...Data in a new light



## **END-USER FREEDOM**

- Add/Remove fields
- Change sort/Multiple field sorting
- Pivot table / CrossTab
  Summarization
- Charting
- Drill to data detail
- Highly formatted printable reports

the second s	ALC: NOT THE OWNER OF THE OWNER	1					
NewTestFor Accounting	Action -	Trial Balance	Listing 🗙 Sample Pivot	Table Sam	ple Chart NewPivot		
Frail Balance Summary	Action 👻	Drag a colum	n header here to group by th	nat column			
Frial balance 115	Action -						
Trial Balance by Account	Action	Ac 🔺	Accont Descp	Cost Ctr	Balance	Activity	
		5280	Sub-Contractor Usage Var		-4,562		Customization
Reports	*	5290	Production Variance	000	36,999		Cost Center Des
Formatted Trial Balance	Action 🔹	5290	Production Variance	000	0	_	Description
apersoft 2	Action 👻	5290	Production Variance	000	230		Domain
PICAS Formatted Report	Action 🗢	5300	Std Cost Adj Amort	000	-1,425,965	and a second	Entity
		5305	Cap Variance Amort	000	809,256		and a second
		5310	DCO & Returns Scrap	000	48,921	7,219	Project
Print Scale	IB Size -	Find	ks First	2 Ma	ny Pages	Close	
Scale -	r/Footer	R Bookmar	Next Page	3	ny Pages & Page	Close	
Print Scale Margin	r/Footer C Orientation -	Bookmarl	ks First Page Di Last Page	ce for M	Zoom Page	Close	
Print Scale Margin	r/Footer C Orientation -	Bookmarl	Activity and Baland	ce for M	Zoom Page	Close	
Print Scale Margin	r/Footer C Orientation +	Bookmarl	Activity and Balance	ce for M	Zoom Page Friday, Octob	close Export	

## **TECH TALK**

- End User never needs to see the Business Logic complexity
- Designed to utilize the power of the Progress native 4GL language
- Reuse existing Progress 4GL queries and include files.
- Can access Progress version 8+ databases
- Net user interface to maintain 4GL business logic
- Enhanced Data Dictionary

Vame: tt-	-display				La	abel: PartMaster		
		Tab	le Indexes	Buffers				
	New	F	Available Fields					
F	Remove		Field Name		Field Label	Data Type	Buffer	DB
		>	pl_desc		Description	character	PL_MSTR	qaddb
	Up		pl_prod_line	F	Product Line	character	PL_MSTR	qaddb
	Down		pt_part	1	Item Number	character	PT_MSTR	qaddb
	Find							
Labe				Name	Descrip	tion		
0- N	el Meta Data			MetaData	Descrip	tion		
0- r	el Meta Data Ə PL_MSTR			MetaData PL_MSTR	Product	: Line Master		
0- r	el Meta Data Ó PL_MSTR I plqadc09			MetaData PL_MSTR plqadc09	Product QAD re	: Line Master served field.		
0- r	el Meta Data PL_MSTR plqadc09 AP Rate Va	ar Acct		MetaData PL_MSTR plqadc09 pl_apvr_acc	Product QAD re t The get	: Line Master served field. neral ledger account to		
0- r	el Meta Data PL_MSTR plqadc09 AP Rate Va AP Rate Va	ar Acct ar Cost (		MetaData PL_MSTR plqadc09 pl_apvr_acc pl_apvr_cc	Product QAD re tt The get The cos	: Line Master served field. heral ledger account to st center for the AP rat	e variance account.	
0- r	el Meta Data PL_MSTR Plqadc09 AP Rate Va AP Rate Va AP Rate Va	ar Acct ar Cost ( ar Sub-A	cct	MetaData PL_MSTR plqadc09 pl_apvr_acc pl_apvr_cc pl_apvr_sub	Product QAD re t The gen The cos o The gen	: Line Master served field. heral ledger account to st center for the AP rat heral ledger sub-accou	e variance account. nt to be used for AP	rate varian
0- r	el Meta Data PL_MSTR plqadc09 AP Rate Va AP Rate Va AP Rate Va AP Rate Va	ar Acct ar Cost ( ar Sub-A Var Acct	cct	MetaData PL_MSTR plqadc09 pl_apvr_acc pl_apvr_cc pl_apvr_sub pl_apvu_acc	Product QAD re t The get The cos t The get ct The get	: Line Master served field. heral ledger account to t center for the AP rat heral ledger sub-accou heral ledger account to	e variance account. nt to be used for AP ) be used for AP usa	rate varian ge variance
0- r	el Meta Data PL_MSTR AP Rate Va AP Rate Va AP Rate Va AP Usage V AP Usage V	ar Acct ar Cost ( ar Sub-A Var Acct Var Cost	cct Ctr	MetaData PL_MSTR plqadc09 pl_apvr_acc pl_apvr_cc pl_apvr_sub pl_apvu_acc pl_apvu_cc	Product QAD re t The get The cos t The get ct The get The cos	: Line Master served field. heral ledger account to t center for the AP rat heral ledger sub-accou heral ledger account to t center for the AP us	e variance account. nt to be used for AP be used for AP usa age variance accoun	rate varian ge variance it.
	el Meta Data PL_MSTR plqadc09 AP Rate Va AP Rate Va AP Rate Va AP Rate Va	ar Acct ar Cost C ar Sub-A Var Acct Var Cost Var Sub-	cct Ctr Acct	MetaData PL_MSTR plqadc09 pl_apvr_acc pl_apvr_cc pl_apvr_sub pl_apvu_acc	Product QAD re t The get The cos t The get ct The get t The get t The get t The get	: Line Master served field. heral ledger account to t center for the AP rat heral ledger sub-accou heral ledger account to	e variance account, nt to be used for AP be used for AP usa age variance accoun nt to be used for AP	rate varian ge variance it. usage varia